

Auxilium College (Autonomous)Gandhi Nagar, Vellore-632006 Student Overall Feedback SSS 2021-2022

| Statement | Strongly Agree | Agree | Neutral | Disagree | Strongly Disagree | Total |
|---|-------------------|-------|---------|----------|----------------------|-------|
| 1. I feel proud to be a student of ACK. | 873 | 761 | 127 | 13 | 30 | 1804 |
| 2. The learning I have in the College will be useful in my career. | 852 | 819 | 100 | 11 | 22 | 1804 |
| 3. The key concepts in the syllabus matches to the course. | 738 | 902 | 135 | 11 | 18 | 1804 |
| 4. Students acquire the necessary skill set, on the completion of their course. | 617 | 962 | 183 | 20 | 22 | 1804 |
| 5. Syllabus is revised at periodic intervals. | 639 | 928 | 180 | 35 | 22 | 1804 |
| 6. The syllabus is completed on time. | 812 | 805 | 136 | 25 | 26 | 1804 |
| 7. Examinations are conducted on the basis of the syllabus. | 851 | 834 | 90 | 7 | 22 | 1804 |
| 8. Assessments enable the students adequately demonstrate their learning through higher order thinking. | 619 | 929 | 210 | 22 | 24 | 1804 |
| Curriculum addresses the learning needs of all the students. | 615 | 976 | 170 | 19 | 24 | 1804 |
| 10. Sufficient books for students are maintained in the library as per the syllabus. | 693 | 857 | 168 | 48 | 38 | 1804 |
| 11. Skill based papers satisfy the industrial requirements. | 648 | 906 | 199 | 25 | 26 | 1804 |
| 12. Teachers have good command over the course they teach. | 798 | 858 | 111 | 14 | 23 | 1804 |
| 13. The teaching and nonteaching staffs are approachable. | 651 | 925 | 175 | 26 | 27 | 1804 |
| 14. Curricular, co-curricular, extracurricular and extension activities are given importance. | 688 | 846 | 207 | 36 | 27 | 1804 |
| 15. I am happy and satisfied with the overall curriculum of the institution. | 747 | 851 | 160 | 22 | 24 | 1804 |
| institution. | 10841 | 13159 | 2351 | 334 | 375 | 27060 |

IQAC CO-ORDINATOR
AUXILIUM COLLEGE (Autonomous)
Gandhi Nagar, Vellore - 632 006.

St. oyu such &



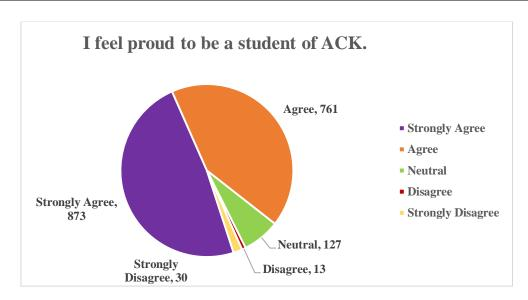
AUXILIUM COLLEGE (AUTONOMOUS), GANDHI NAGAR, VELLORE - 6 STUDENT OVERALL FEEDBACK SSS 2021-2022

Auxilium College consistently take attempts to uphold excellence in all the activities. The IQAC initiates the conduct of feedback from stakeholders and appraise the quality of the activities of the college. The feedback is collected from students through online ERP.

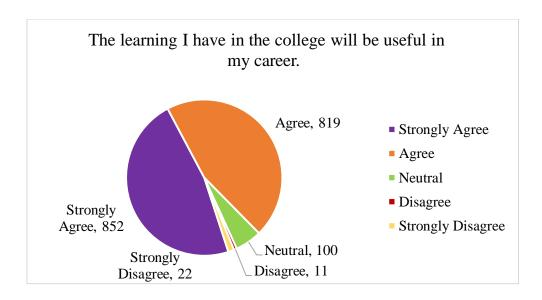
Around 48% students strongly agree and 42% agree that all the facilities and resources provided by the institution helped in the overall development and transformation to be integrally formed women.

Total No. of Responses: 1804

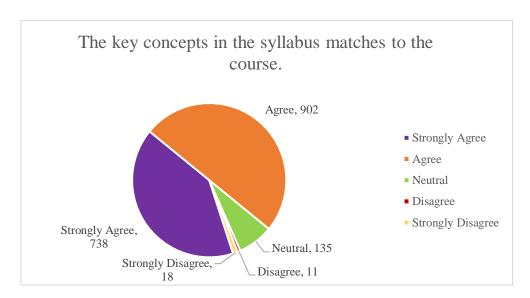
| 1. I feel proud to be a student of ACK. | | | | | | | |
|---|-------------------|-------|---------|----------|----------------------|-------|--|
| OPTIONS | Strongly Agree | Agree | Neutral | Disagree | Strongly Disagree | TOTAL | |
| RESPONSES | 873 | 761 | 127 | 13 | 30 | 1804 | |
| PERCENTAGE | | | | | | | |
| (%) | 48.39 | 42.18 | 7.04 | 0.72 | 1.66 | 100 | |



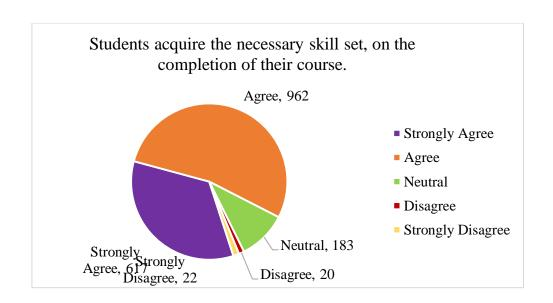
| 2. The learning I have in the college will be useful in my career. | | | | | | | |
|--|-------------------|-------|---------|----------|----------------------|-------|--|
| OPTIONS | Strongly Agree | Agree | Neutral | Disagree | Strongly Disagree | TOTAL | |
| RESPONSES | 852 | 819 | 100 | 11 | 22 | 1804 | |
| PERCENTAGE (%) | 47.23 | 45.4 | 5.54 | 0.61 | 1.22 | 100 | |



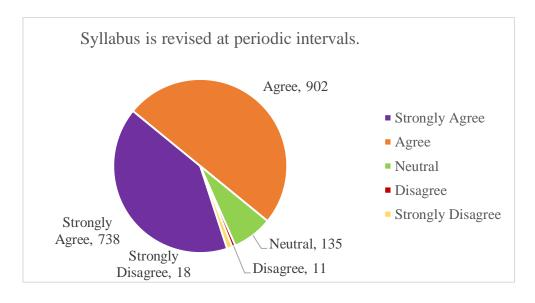
| 3. The key concepts in the syllabus matches to the course. | | | | | | | |
|--|-------------------|-------|---------|----------|----------------------|-------|--|
| OPTIONS | Strongly Agree | Agree | Neutral | Disagree | Strongly Disagree | TOTAL | |
| RESPONSES | 738 | 902 | 135 | 11 | 18 | 1804 | |
| PERCENTAGE | | | | | | | |
| (%) | 40.91 | 50 | 7.48 | 0.61 | 1.00 | 100 | |



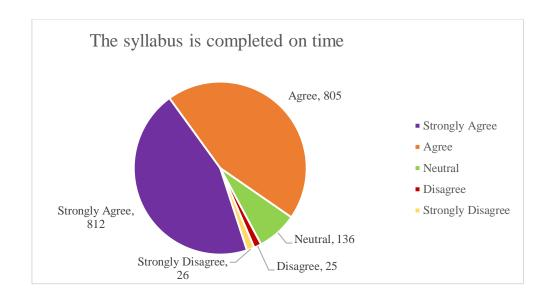
| Table 4. Students acquire the necessary skill set, on the completion of their course. | | | | | | | |
|---|-------------------|-------|---------|----------|----------------------|-------|--|
| OPTIONS | Strongly Agree | Agree | Neutral | Disagree | Strongly Disagree | TOTAL | |
| RESPONSES | 617 | 962 | 183 | 20 | 22 | 1804 | |
| PERCENTAGE | | | | | | | |
| (%) | 34.20 | 53.33 | 10.14 | 1.11 | 1.22 | 100 | |



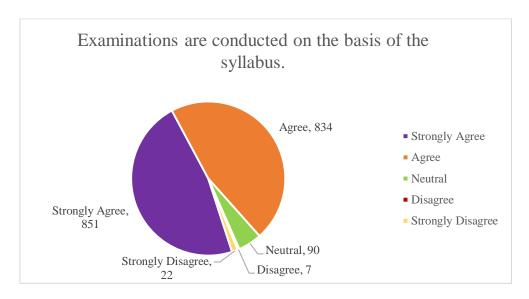
| 5. Syllabus is revised at periodic intervals. | | | | | | | |
|---|-------------------|-------|---------|----------|----------------------|-------|--|
| OPTIONS | Strongly Agree | Agree | Neutral | Disagree | Strongly Disagree | TOTAL | |
| RESPONSES | 738 | 902 | 135 | 11 | 18 | 1804 | |
| PERCENTAGE (%) | 40.91 | 50 | 7.48 | 0.61 | 1.00 | 100 | |



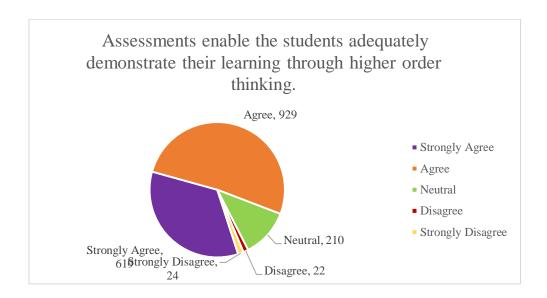
| 6. The syllabus is completed on time. | | | | | | | |
|---------------------------------------|-------------------|-------|---------|----------|----------------------|-------|--|
| OPTIONS | Strongly Agree | Agree | Neutral | Disagree | Strongly Disagree | TOTAL | |
| RESPONSES | 812 | 805 | 136 | 25 | 26 | 1804 | |
| PERCENTAGE | | | | | | | |
| (%) | 45.01 | 44.62 | 7.54 | 1.39 | 1.44 | 100 | |



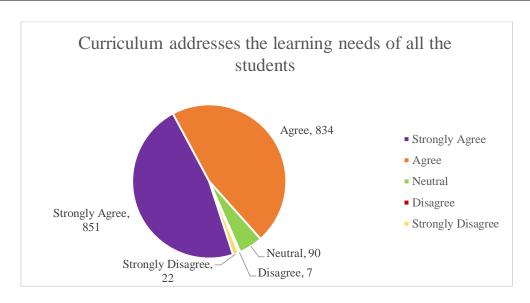
| 7. Examinations are conducted on the basis of the syllabus. | | | | | | | |
|---|-------------------|-------|---------|----------|----------------------|-------|--|
| OPTIONS | Strongly Agree | Agree | Neutral | Disagree | Strongly Disagree | TOTAL | |
| RESPONSES | 851 | 834 | 90 | 7 | 22 | 1804 | |
| PERCENTAGE | | | | | | | |
| (%) | 47.17 | 46.23 | 4.99 | 0.39 | 1.22 | 100 | |



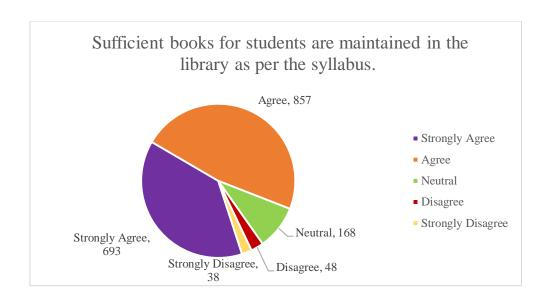
| 8. Assessments | 8. Assessments enable the students adequately demonstrate their learning through higher order thinking. | | | | | | |
|---|---|------|-------|------|------|------|--|
| OPTIONS Strongly Agree Neutral Disagree Strongly Disagree TOTAL | | | | | | | |
| RESPONSES | 619 | 929 | 210 | 22 | 24 | 1804 | |
| PERCENTAGE (%) | 34.31 | 51.5 | 11.64 | 1.22 | 1.33 | 100 | |



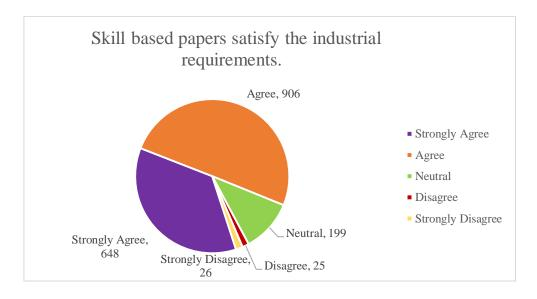
| 9. Curriculum addresses the learning needs of all the students | | | | | | | |
|--|-------------------|-------|---------|----------|----------------------|-------|--|
| OPTIONS | Strongly Agree | Agree | Neutral | Disagree | Strongly Disagree | TOTAL | |
| RESPONSES | 851 | 834 | 90 | 7 | 22 | 1804 | |
| PERCENTAGE (%) | 47.17 | 46.23 | 4.99 | 0.39 | 1.22 | 100 | |



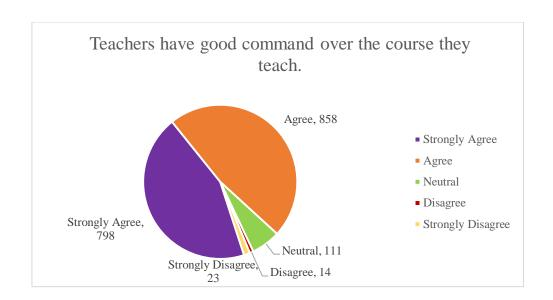
| 10. Sufficient books for students are maintained in the library as per the syllabus. | | | | | | | |
|--|-------------------|-------|---------|----------|----------------------|-------|--|
| OPTIONS | Strongly Agree | Agree | Neutral | Disagree | Strongly Disagree | TOTAL | |
| RESPONSES | 693 | 857 | 168 | 48 | 38 | 1804 | |
| PERCENTAGE | | | | | | | |
| (%) | 38.41 | 47.51 | 9.31 | 2.66 | 2.11 | 100 | |



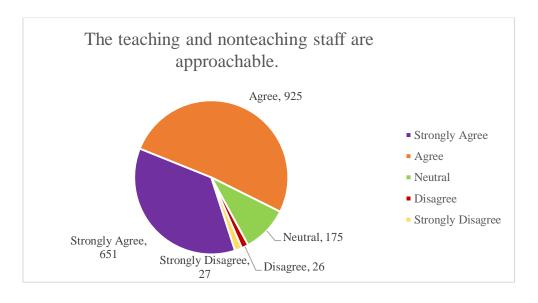
| 11. Skill based papers satisfy the industrial requirements. | | | | | | | | |
|---|-------------------|-------|---------|----------|----------------------|-------|--|--|
| OPTIONS | Strongly Agree | Agree | Neutral | Disagree | Strongly Disagree | TOTAL | | |
| RESPONSES | 648 | 906 | 199 | 25 | 26 | 1804 | | |
| PERCENTAGE | | | | | | | | |
| (%) | 35.92 | 50.22 | 11.03 | 1.39 | 1.44 | 100 | | |



| 12. Teachers have good command over the course they teach. | | | | | | | | | |
|--|-------------------|-------|---------|----------|----------------------|-------|--|--|--|
| OPTIONS | Strongly Agree | Agree | Neutral | Disagree | Strongly Disagree | TOTAL | | | |
| RESPONSES | 798 | 858 | 111 | 14 | 23 | 1804 | | | |
| PERCENTAGE | | | | | | | | | |
| (%) | 44.24 | 47.56 | 6.15 | 0.78 | 1.27 | 100 | | | |

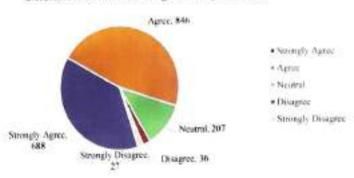


| 13. The teaching and nonteaching staff are approachable. | | | | | | | | | |
|--|-------------------|-------|---------|----------|----------------------|-------|--|--|--|
| OPTIONS | Strongly Agree | Agree | Neutral | Disagree | Strongly Disagree | TOTAL | | | |
| RESPONSES | 651 | 925 | 175 | 26 | 27 | 1804 | | | |
| PERCENTAGE (%) | 36.09 | 51.27 | 9.70 | 1.44 | 1.50 | 100 | | | |



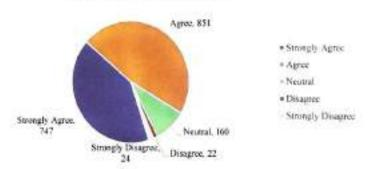
| 14. Curricular, cocurricular, extracurricular and extension activities are given importance. | | | | | | | | | |
|--|-------------------|-------|---------|----------|----------------------|-------|--|--|--|
| OPTIONS | Strongly Agree | Agree | Neutral | Disagree | Strongly Disagree | TOTAL | | | |
| RESPONSES | 688 | 846 | 207 | 36 | 27 | 1804 | | | |
| PERCENTAGE | | | | | | | | | |
| (%) | 38.14 | 46.9 | 11.47 | 2.00 | 1.50 | 100 | | | |

Curricular, cocurricular, extracurricular and extension activities are given importance.



| 15.1 am | happy and s | atisfied with | the overall | curriculum of | the institution | n. |
|-------------------|-------------------|---------------|-------------|---------------|----------------------|-------|
| OPTIONS | Strongly Agree | Agree | Neutral | Disagree | Strongly Disagree | TOTAL |
| RESPONSES | 747 | 851 | 160 | 22 | 24 | 1804 |
| PERCENTAGE (%) | 41.41 | 47.17 | 8.87 | 1.22 | 1.33 | 100 |

I am happy and satisfied with the overall curriculum of the institution.



IQAC CO-ORDINATOR
AUXILIUM COLLEGE (Autonomous)
Gandhi Nagar, Vellore - 632 006.



AUXILIUM COLLEGE (AUTONOMOUS),

GANDHI NAGAR, VELLORE - 6

OVERALL FEEDBACK REPORT 2021-2022

Auxilium College consistently take attempts to uphold excellence in all the activities. The

IOAC initiates the conduct of feedback from stakeholders and appraise the quality of the

activities of college. The feedback is collected from students, parents, alumni, employers and

staff through online ERP portal. The feedback collected from the stakeholders focus on

learning, development, resources and facilities available in the college.

Highlights of the feedback from stakeholders:

Students: Around 48 % students strongly agree and 42 % agree that all the facilities and the

resources provided by the institution helped in the overall development and transformation to

be integrally formed women.

Alumni: Around 51% agreed that the overall activities had developed their skills as an

individual and 30% has strongly agreed for the same.

Staff: Around 40% agreed that the overall activities had developed the skills of the students

and 60% has strongly agreed for the same.

Employers: Around 60% has strongly agreed that the students who join as employees have

unique skill set because of the curriculum provided by the college.

Parent: Around 52% has strongly agreed and 44% agreed that the students have unique skill

set because of the activities provided by the college.

The feedbacks were collected from stakeholders in various occasions and annually through

the online portal available in the college website. The feedbacks were analysed by the Deans

and shared with the Heads of the Department and Management in the council meeting. Later

it was shared with the departments for carrying out further actions and to enhance the quality.

AUXILIUM COLLEGE (Autonomous) Gandhi Nagar, Vellore - 632 006 St. Tye Sush -2

PRINCIPAL AUXILIUM COLLEGE (Autonomous) Gandhi Nagar, Vellore - 632 005.

Vellore District, Tamil Nadu.



Auxilium College (Autonomous) Gandhi Nagar, Vellore-632006 Staff Overall Feedback 2021-2022

| Statement | Strongly agree | Agree | Neutral | Disagree | Strongly Disagree | Total |
|--|-------------------|-------|---------|----------|----------------------|-------|
| I feel proud to be a staff of ACK. | 89 | 22 | 0 | 0 | 0 | 111 |
| The learning I have in the College will be useful in my career. | 83 | 26 | 2 | 0 | 0 | 111 |
| The key concept in the syllabus matches to the course. | 73 | 37 | 1 | 0 | 0 | 111 |
| Students acquire the necessary skill set, on the completion of their course. | 66 | 42 | 3 | 0 | 0 | 111 |
| Syllabus is revised at periodic intervals. | 78 | 33 | 0 | 0 | 0 | 111 |
| The syllabus is completed on time. | 84 | 25 | 2 | 0 | 0 | 111 |
| Examinations are conducted on the basis of the syllabus. | 85 | 26 | 0 | 0 | 0 | 111 |
| Assessments enable the students adequately demonstrate their learning through higher order thinking. | 64 | 43 | 4 | 0 | 0 | 111 |
| Curriculum addresses the learning needs of all the students. | 66 | 44 | 1 | 0 | 0 | 111 |
| Sufficient books for students are maintained in the library as per the syllabus. | 58 | 45 | 6 | 2 | 0 | 111 |
| Skill based papers satisfy the industrial requirements. | 52 | 48 | 11 | 0 | 0 | 111 |
| 12. Teachers have good command over the course they teach. | 69 | 41 | 1 | 0 | 0 | 111 |
| The teaching and nonteaching staffs are approachable. | 62 | 44 | 3 | 1 | 1 | 111 |
| Curricular, co-curricular, extracurricular and extension activities are given importance. | 67 | 40 | 4 | 0 | 0 | 111 |
| I am happy and satisfied with the overall curriculum of the institution. | 73 | 38 | 0 | 0 | 0 | 111 |
| | 1069 | 554 | 38 | 3 | 1 | 1665 |

IGAC CO-ORDINATOR
AUXILIUM COLLEGE (Autonomous)
Gandhi Nagar, Vellore - 632 006.

81-orge 840 A-R

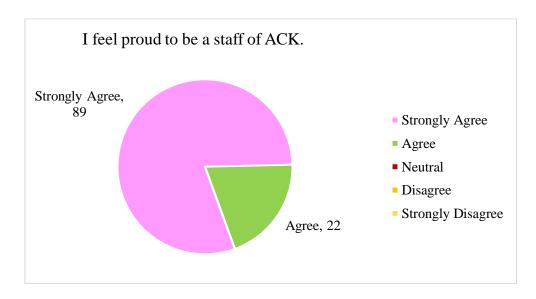


AUXILIUM COLLEGE (AUTONOMOUS), GANDHI NAGAR, VELLORE - 6 STAFF OVERALL FEEDBACK 2020-2021

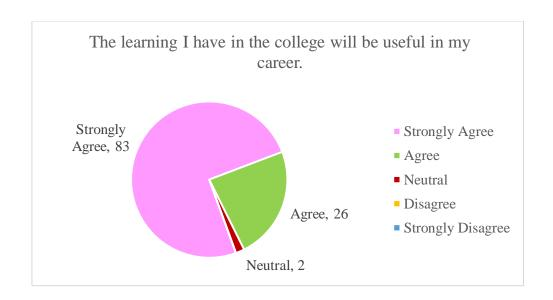
Around 80% of the staff strongly agree and 20% agree that the overall activities provided by the institution helps to achieve integral transformation.

Total No. of Responses: 111

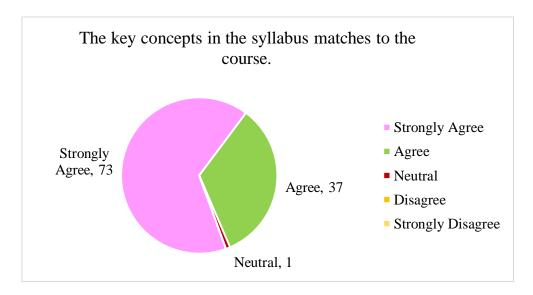
| 1. I feel proud to be a Staff of ACK. | | | | | | | | |
|---------------------------------------|-------------------|-------|---------|----------|----------------------|-------|--|--|
| OPTIONS | Strongly Agree | Agree | Neutral | Disagree | Strongly Disagree | TOTAL | | |
| RESPONSES | 89 | 22 | 0 | 0 | 0 | 111 | | |
| PERCENTAGE (%) | 80.18 | 19.82 | 0 | 0 | 0 | 100 | | |



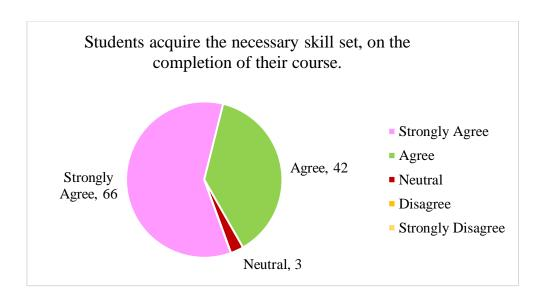
| 2. The learning I have in the college will be useful in my career. | | | | | | | | |
|--|-------------------|-------|---------|----------|----------------------|-------|--|--|
| OPTIONS | Strongly Agree | Agree | Neutral | Disagree | Strongly Disagree | TOTAL | | |
| RESPONSES | 83 | 26 | 2 | 0 | 0 | 111 | | |
| PERCENTAGE (%) | 74.77 | 23.42 | 1.80 | 0 | 0 | 100 | | |



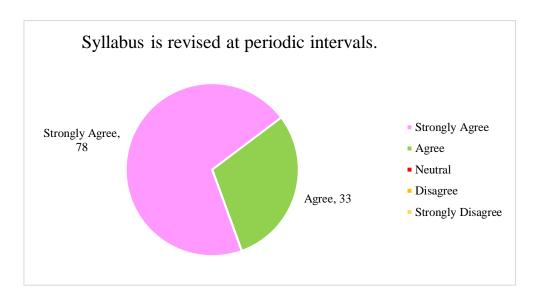
| 3.The key concepts in the syllabus matches to the course. | | | | | | | | |
|---|-------------------|-------|---------|----------|----------------------|-------|--|--|
| OPTIONS | Strongly Agree | Agree | Neutral | Disagree | Strongly Disagree | TOTAL | | |
| RESPONSES | 73 | 37 | 1 | 0 | 0 | 111 | | |
| PERCENTAGE (%) | 65.77 | 33.33 | 0.90 | 0 | 0 | 100 | | |



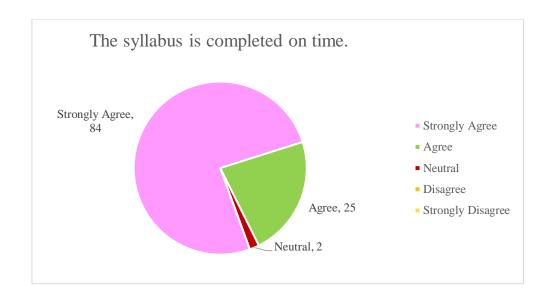
| 4. Students a | 4. Students acquire the necessary skill set, on the completion of their course. | | | | | | | | | |
|----------------|---|-------|---------|----------|----------------------|-------|--|--|--|--|
| OPTIONS | Strongly Agree | Agree | Neutral | Disagree | Strongly Disagree | TOTAL | | | | |
| RESPONSES | 66 | 42 | 3 | 0 | 0 | 111 | | | | |
| PERCENTAGE (%) | 59.46 | 37.84 | 2.70 | 0 | 0 | 100 | | | | |



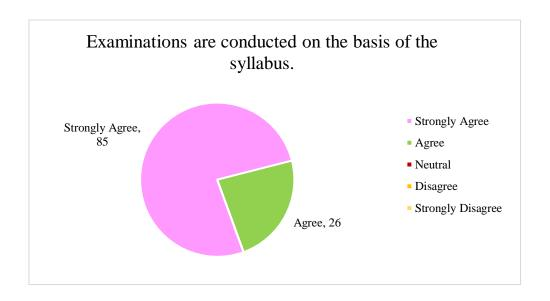
| 5. Syllabus is revised at periodic intervals. | | | | | | | | |
|---|-------------------|-------|---------|----------|----------------------|-------|--|--|
| OPTIONS | Strongly Agree | Agree | Neutral | Disagree | Strongly Disagree | TOTAL | | |
| RESPONSES | 78 | 33 | 0 | 0 | 0 | 111 | | |
| PERCENTAGE (%) | 70.27 | 29.73 | 0.00 | 0.00 | 0.00 | 100 | | |



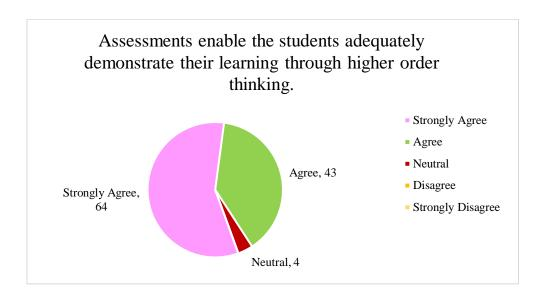
| | 6. The syllabus is completed on time. | | | | | | | | |
|----------------|---------------------------------------|-------|---------|----------|----------------------|-------|--|--|--|
| OPTIONS | Strongly Agree | Agree | Neutral | Disagree | Strongly Disagree | TOTAL | | | |
| RESPONSES | 84 | 25 | 2 | 0 | 0 | 111 | | | |
| PERCENTAGE (%) | 75.68 | 22.52 | 1.80 | 0 | 0 | 100 | | | |



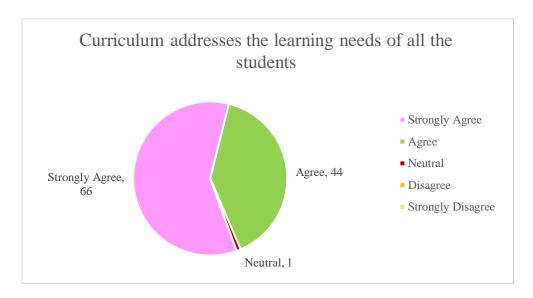
| 7. Examinations are conducted on the basis of the syllabus. | | | | | | | | |
|---|----------|-------|---------|----------|----------|-------|--|--|
| OPTIONS | Strongly | Agree | Neutral | Disagree | Strongly | TOTAL | | |
| | Agree | Agice | | | Disagree | | | |
| RESPONSES | 85 | 26 | 0 | 0 | 0 | 111 | | |
| PERCENTAGE (%) | 76.58 | 23.42 | 0 | 0 | 0 | 100 | | |



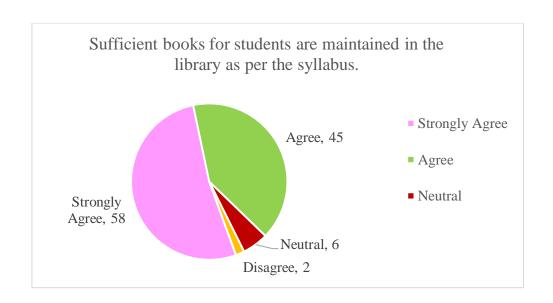
| 8. Assessments enable the students adequately demonstrate their learning through higher order thinking. | | | | | | | | |
|---|-------|-------|------|---|---|-----|--|--|
| OPTIONS Strongly Agree Neutral Disagree Strongly Disagree TOTAL | | | | | | | | |
| RESPONSES | 64 | 43 | 4 | 0 | 0 | 111 | | |
| PERCENTAGE (%) | 57.66 | 38.74 | 3.60 | 0 | 0 | 100 | | |



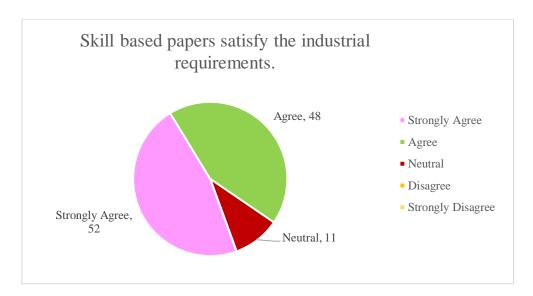
| 9. Curriculum addresses the learning needs of all the students | | | | | | | | |
|--|-------------------|-------|---------|----------|----------------------|-------|--|--|
| OPTIONS | Strongly Agree | Agree | Neutral | Disagree | Strongly Disagree | TOTAL | | |
| RESPONSES | 66 | 44 | 1 | 0 | 0 | 111 | | |
| PERCENTAGE (%) | 59.46 | 39.64 | 0.90 | 0 | 0 | 100 | | |



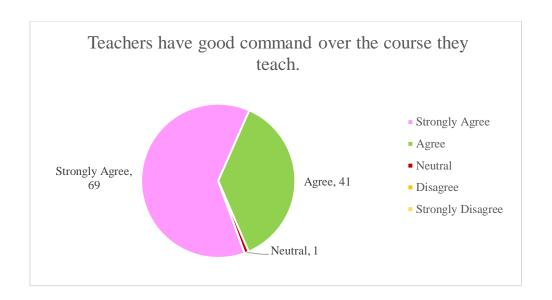
| 10. Sufficient books for students are maintained in the library as per the syllabus. | | | | | | | | |
|--|-------------------|-------|------|------|---|-----|--|--|
| OPTIONS | Strongly Agree | | | | | | | |
| RESPONSES | 58 | 45 | 6 | 2 | 0 | 111 | | |
| PERCENTAGE (%) | 52.25 | 40.54 | 5.41 | 1.80 | 0 | 100 | | |



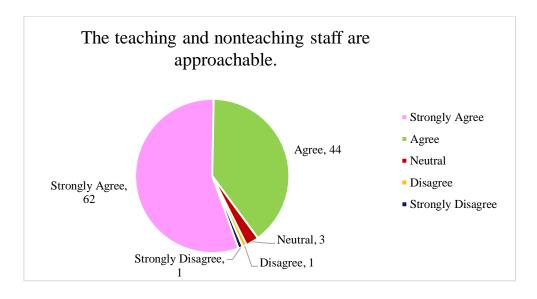
| 11. Skill based papers satisfy the industrial requirements. | | | | | | | | |
|---|-------------------|---|------|---|------|-----|--|--|
| OPTIONS | Strongly Agree | Agree Neutral Disagree Control TO | | | | | | |
| RESPONSES | 52 | 48 | 11 | 0 | 0 | 111 | | |
| PERCENTAGE (%) | 46.85 | 43.24 | 9.91 | 0 | 0.00 | 100 | | |



| 12. Teachers have good command over the course they teach. | | | | | | | | | |
|--|-------------------|-------|---------|----------|----------------------|-------|--|--|--|
| OPTIONS | Strongly Agree | Agree | Neutral | Disagree | Strongly Disagree | TOTAL | | | |
| RESPONSES | 69 | 41 | 1 | 0 | 0 | 111 | | | |
| PERCENTAGE (%) | 62.16 | 36.94 | 0.90 | 0 | 0 | 100 | | | |

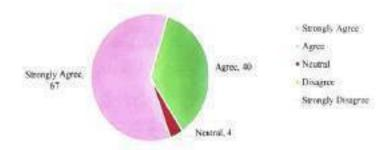


| 13. The teaching and nonteaching staff are approachable. | | | | | | | | |
|--|-------------------|----------------------------|------|------|------|-----|--|--|
| OPTIONS | Strongly Agree | Agree Neutral Disagree | | | | | | |
| RESPONSES | 62 | 44 | 3 | 1 | 1 | 111 | | |
| PERCENTAGE (%) | 55.86 | 39.64 | 2.70 | 0.90 | 0.90 | 100 | | |



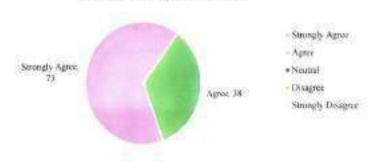
| 14. Curricular, cocurricular, extracurricular and extension activities are given importance. | | | | | | | | |
|--|---|-------|------|---|---|-----|--|--|
| OPTIONS | Strongly Agree Neutral Disagree Strongly Disagree TOTAL | | | | | | | |
| RESPONSES | 67 | 40 | 4 | 0 | 0 | 111 | | |
| PERCENTAGE (%) | 60.36 | 36.04 | 3.60 | 0 | 0 | 100 | | |

Curricular, cocurricular, extracurricular and extension activities are given importance.



| 15. I am ha | ppy and sati | sfied with | the overall | curriculum | of the institu | tion. |
|-------------------|-------------------|------------|-------------|------------|----------------------|-------|
| OPTIONS | Strongly Agree | Agree | Neutral | Disagree | Strongly Disagree | TOTAL |
| RESPONSES | 73 | 38 | 0 | 0 | 0 | 111 |
| PERCENTAGE (%) | 65,77 | 34.23 | 0 | 0 | 0 | 100 |

I am happy and satisfied with the overall curriculum of the institution.



IQAC CO-ORDINATOR
AUXILIUM COLLEGE (Autonomous)
Gandhi Nagar, Vellore - 632 006



Auxilium College (Autonomous) Gandhi Nagar, Vellore-632006 Alumnae Overall Feedback 2021-2022

| Statement | Strongly agree | Agree | Neutral | Disagree | Strongly Disagree | Total |
|--|-------------------|-------|---------|----------|----------------------|-------|
| . I feel proud to be a student of ACK. | 174 | 118 | 28 | 2 | 5 | 327 |
| The learning I had in the college is useful in my career. | 132 | 156 | 32 | 3 | 4 | 327 |
| The developments in theCollege in recent years are appreciative. | 114 | 142 | 53 | 12 | 6 | 327 |
| The new courses introduced meet the contemporary requirements. | 90 | 167 | 56 | 8 | 6 | 327 |
| 5. ACK is involving alumni in its activities. | 97 | 166 | 49 | 9 | 6 | 327 |
| The alumni have a role to play in strengthening the curriculum. | 90 | 160 | 66 | 6 | 5 | 327 |
| The alumni have a role to play in financially strengthening the College. | 83 | 167 | 56 | 16 | 5 | 327 |
| The Curriculum has developed my skills. | 99 | 169 | 49 | 5 | 5 | 327 |
| Curriculum is updated at periodical intervals and addresses the needs of the society. | 84 | 172 | 60 | 7 | 4 | 327 |
| Assessments enable the students adequately to demonstrate their learning through higher order thinking. | 93 | 169 | 54 | 4 | 7 | 327 |
| Sufficient books for students are maintained in the library as per the syllabus. | 133 | 134 | 43 | 6 | 11 | 327 |
| I feel very happy to visit my Alma mater and to contribute academically and financially. | 97 | 150 | 67 | 8 | 5 | 327 |
| The management and the staff encourage and support me in all my endeavours. | 121 | 144 | 50 | 4 | 8 | 327 |
| 14. In my workplace I demonstrate the values and skills imbibed from my Alma mater. | 91 | 165 | 61 | 5 | 5 | 327 |
| 15. The values I learnt during my course of study has made me a responsible person in the society. | 151 | 140 | 29 | 2 | 5 | 327 |
| The second secon | 1649 | 2319 | 753 | 97 | 87 | 4905 |

IQAC CO-ORDINATOR
AUXILIUM COLLEGE (Autonomous)
Gandhi Nagar, Vellore - 632 006.

85. Type such is



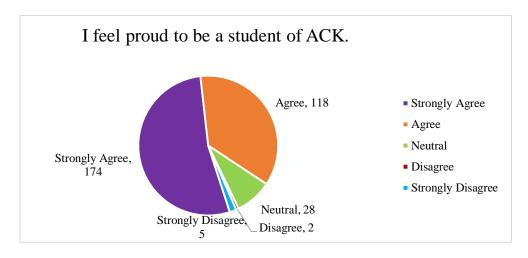
AUXILIUM COLLEGE (AUTONOMOUS), GANDHI NAGAR, VELLORE – 6

A REPORT ON THE ALUMNI OVERALL FEEDBACK 2021-2022.

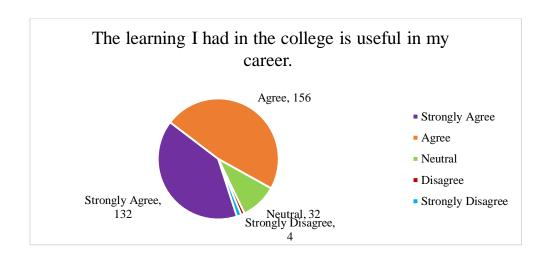
Auxilium College consistently strives to uphold quality in the curriculum provided by the college. The IQAC initiates the conduct of feedback, from alumni through ERP portal yearly. On the occasion of Alumni reunions days, the alumni share their feedback with the management and department staff on important aspects like usefulness of the courses in terms of employability or higher studies, updating of syllabus and relevance of course contents.

Total No. of Responses: 327.

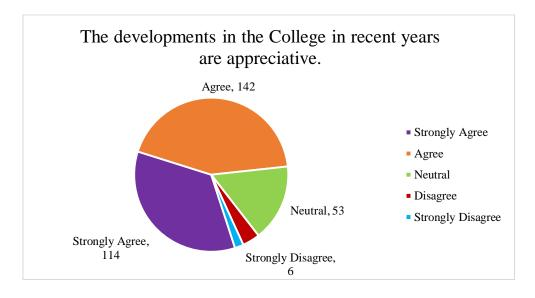
| Table 1: I feel proud to be a student of ACK. | | | | | | | | |
|---|-------------------|-------|---------|----------|----------------------|-------|--|--|
| OPTIONS | Strongly Agree | Agree | Neutral | Disagree | Strongly Disagree | Total | | |
| RESPONSES | 174 | 118 | 28 | 2 | 5 | 327 | | |
| PERCENTAGE (%) | 53.21 | 36.09 | 8.56 | 0.61 | 1.53 | 100 | | |



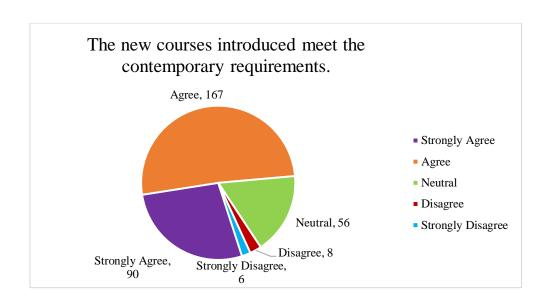
| Table 2. The learning I had in the college is useful in my career. | | | | | | | | |
|--|-------------------|-------|---------|----------|----------------------|-------|--|--|
| OPTIONS | Strongly Agree | Agree | Neutral | Disagree | Strongly Disagree | Total | | |
| RESPONSES | 132 | 156 | 32 | 3 | 4 | 327 | | |
| PERCENTAGE (%) | 40.37 | 47.71 | 9.79 | 0.91 | 1.22 | 100 | | |



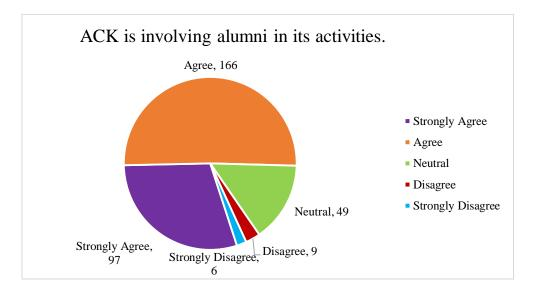
| Table 3. The developments in the College in recent years are appreciative. | | | | | | | | |
|--|-------|-------|-------|------|------|-----|--|--|
| OPTIONS Strongly Agree Neutral Disagree Strongly Disagree Total | | | | | | | | |
| RESPONSES | 114 | 142 | 53 | 12 | 6 | 327 | | |
| PERCENTAGE (%) | 34.86 | 43.43 | 16.21 | 3.66 | 1.83 | 100 | | |



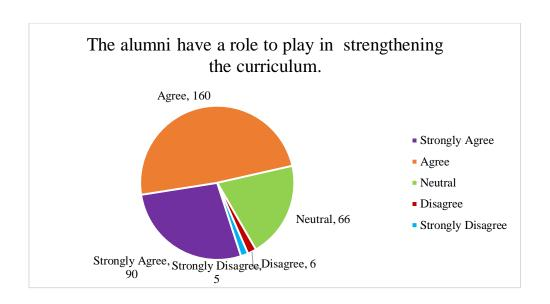
| Table 4. Th | Table 4. The new courses introduced meet the contemporary requirements. | | | | | | | |
|----------------|---|-------|---------|----------|----------------------|-------|--|--|
| OPTIONS | Strongly Agree | Agree | Neutral | Disagree | Strongly Disagree | Total | | |
| RESPONSES | 90 | 167 | 56 | 8 | 6 | 327 | | |
| PERCENTAGE (%) | 27.52 | 51.07 | 17.13 | 2.44 | 1.83 | 100 | | |



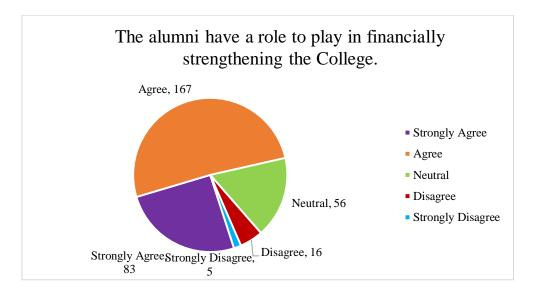
| | Table 5. ACK is involving alumni in its activities | | | | | | |
|----------------|--|-------|---------|----------|----------------------|-------|--|
| OPTIONS | Strongly Agree | Agree | Neutral | Disagree | Strongly Disagree | Total | |
| RESPONSES | 97 | 166 | 49 | 9 | 6 | 327 | |
| PERCENTAGE (%) | 29.66 | 50.76 | 14.98 | 2.75 | 1.83 | 100 | |



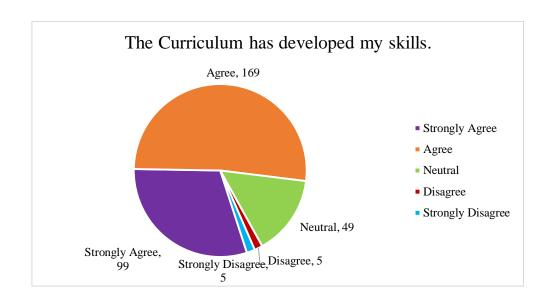
| Table 6. T | Table 6. The alumni have a role to play in strengthening the curriculum. | | | | | | | |
|----------------|--|-------|---------|----------|----------------------|-------|--|--|
| OPTIONS | Strongly Agree | Agree | Neutral | Disagree | Strongly Disagree | Total | | |
| RESPONSES | 90 | 160 | 66 | 6 | 5 | 327 | | |
| PERCENTAGE (%) | 27.52 | 48.93 | 20.18 | 1.83 | 1.53 | 100 | | |



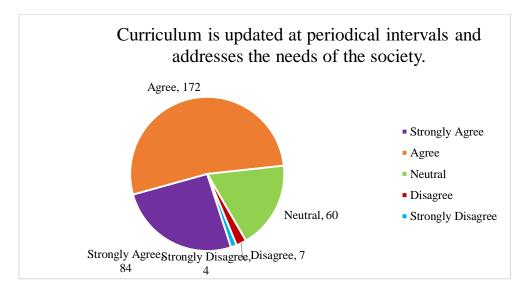
| Table 7. The | alumni have a | role to pla | y in finan | cially stren | gthening th | e College. |
|----------------|-------------------|-------------|------------|--------------|----------------------|------------|
| OPTIONS | Strongly Agree | Agree | Neutral | Disagree | Strongly Disagree | Total |
| RESPONSES | 83 | 167 | 56 | 16 | 5 | 327 |
| PERCENTAGE (%) | 25.38 | 51.07 | 17.13 | 4.89 | 1.53 | 100 |



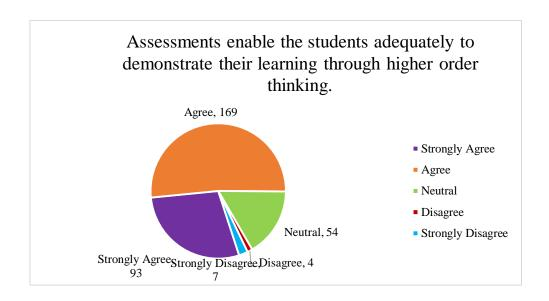
| | Table 8: The Curriculum has developed my skills. | | | | | | | |
|----------------|--|-------|---------|----------|----------------------|-------|--|--|
| OPTIONS | Strongly Agree | Agree | Neutral | Disagree | Strongly Disagree | Total | | |
| RESPONSES | 99 | 169 | 49 | 5 | 5 | 327 | | |
| PERCENTAGE (%) | 30.28 | 51.68 | 14.98 | 1.53 | 1.53 | 100 | | |



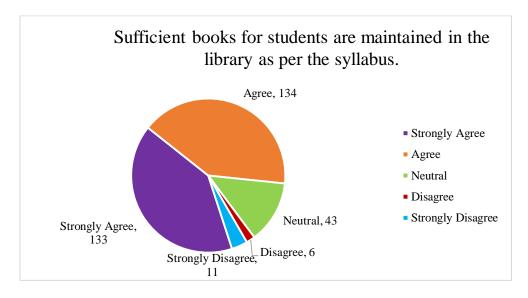
| Table 9. Curricul | um is updated a | t periodica | l intervals | and address | es the needs | of the society. |
|-------------------|-------------------|-------------|-------------|-------------|----------------------|-----------------|
| OPTIONS | Strongly Agree | Agree | Neutral | Disagree | Strongly Disagree | Total |
| RESPONSES | 84 | 172 | 60 | 7 | 4 | 327 |
| PERCENTAGE | | | | | | |
| (%) | 25.69 | 52.6 | 18.35 | 2.14 | 1.22 | 100 |



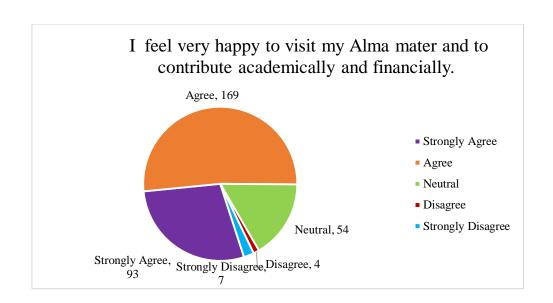
| Table 10. Asses | Table 10. Assessments enable the students adequately to demonstrate their learning through higher order thinking. | | | | | | | |
|-----------------|---|-------|---------|----------|----------------------|-------|--|--|
| OPTIONS | Strongly Agree | Agree | Neutral | Disagree | Strongly Disagree | Total | | |
| RESPONSES | 93 | 169 | 54 | 4 | 7 | 327 | | |
| PERCENTAGE (%) | 28.44 | 51.68 | 16.51 | 1.22 | 2.14 | 100 | | |



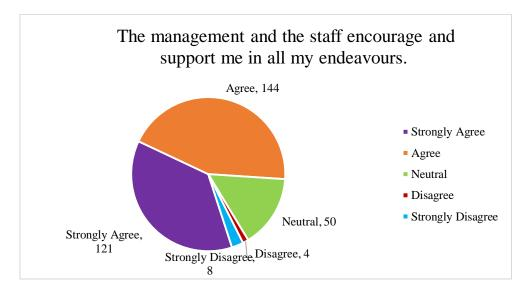
| Table 11. Sufficie | Table 11. Sufficient books for students are maintained in the library as per the syllabus. | | | | | | | |
|--------------------|--|-------|---------|----------|----------------------|-------|--|--|
| OPTIONS | Strongly Agree | Agree | Neutral | Disagree | Strongly Disagree | Total | | |
| RESPONSES | 133 | 134 | 43 | 6 | 11 | 327 | | |
| PERCENTAGE (%) | 40.67 | 40.98 | 13.15 | 1.83 | 3.36 | 100 | | |



| Table 12. I feel v | Table 12. I feel very happy to visit my Alma mater and to contribute academically and financially. | | | | | | | |
|--------------------|--|-------|---------|----------|----------------------|-------|--|--|
| OPTIONS | Strongly Agree | Agree | Neutral | Disagree | Strongly Disagree | Total | | |
| RESPONSES | 93 | 169 | 54 | 4 | 7 | 327 | | |
| PERCENTAGE (%) | 28.44 | 51.68 | 16.51 | 1.22 | 2.14 | 100 | | |

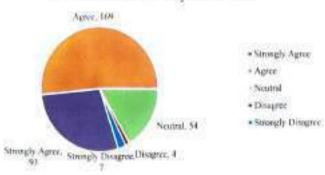


| Table 13. The m | nanagement and | the staff e | ncourage a | nd support 1 | me in all my | endeavours. |
|-----------------|-------------------|-------------|------------|--------------|----------------------|-------------|
| OPTIONS | Strongly Agree | Agree | Neutral | Disagree | Strongly Disagree | Total |
| RESPONSES | 121 | 144 | 50 | 4 | 8 | 327 |
| PERCENTAGE (%) | 37.00 | 44.04 | 15.29 | 1.22 | 2.45 | 100 |



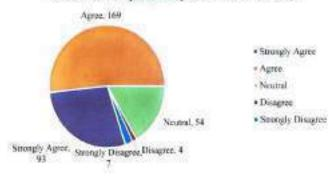
| Table 14. In my w | Table 14. In my workplace I demonstrate the values and skills imbibed from my Alma mater. | | | | | | | |
|-------------------|---|-------|---------|----------|----------------------|-------|--|--|
| OPTIONS | Strongly Agree | Agree | Neutral | Disagree | Strongly Disagree | Total | | |
| RESPONSES | 93 | 169 | 54 | 4 | 7 | 327 | | |
| PERCENTAGE (%) | 28.44 | 51.68 | 16.51 | 1.22 | 2.14 | 100 | | |

In my workplace I demonstrate the values and skills imbibed from my Alma mater.



| Table 15. The v | alues I learnt | CONTRACTOR OF STREET | y course o | CONTRACTOR OF THE PARTY OF THE | made me a r | esponsible |
|-------------------|-------------------|----------------------|------------|---|----------------------|------------|
| OPTIONS | Strongly Agree | Agree | Neutral | Disagree | Strongly Disagree | Total |
| RESPONSES | 93 | 169 | 54 | 4 | 7 | 327 |
| PERCENTAGE (%) | 28.44 | 51.68 | 16,51 | 1.22 | 2.14 | 100 |

The values I learnt during my course of study has made me a responsible person in the society.



IQAC CO-ORDINATOR
AUXILIUM COLLEGE (Autonomous)
Gandhi Nagar, Veliore - 532 005.



Auxilium College (Autonomous)Gandhi Nagar, Vellore-632006 Parents Overall Feedback 2021-2022

| Statement | Strongly agree | Agree | Neutral | Disagree | Strongly Disagree | Total |
|---|-------------------|-------|---------|----------|----------------------|-------|
| I feel proud to be the Parent of ACK. | 44 | 37 | 2 | 0 | 1 | 84 |
| 2. The quality of teaching offered in the college | 42 | 39 | 2 | 0 | 1 | 84 |
| Examination system adopted in the college | 35 | 43 | 5 | 0 | 1 | 84 |
| Intellectual growth of the student after admission into our college: | 35 | 36 | 12 | 0 | 1 | 84 |
| 5. Discipline of your ward after admission in the college | 41 | 36 | 6 | 0 | 1 | 84 |
| Technical knowledge acquired by your ward after admission into our college | 30 | 46 | 7 | 0 | 1 | 84 |
| Communication skills acquired by your ward after admission into our college | 35 | 43 | 4 | 1 | 1 | 84 |
| 8. Spiritual growth of your ward | 36 | 33 | 14 | 0 | 1 | 84 |
| 9. Teacher Student relationship | 37 | 38 | 8 | 0 | 1 | 84 |
| 10. Relationship among the Students | 49 | 31 | 3 | 0 | 1 | 84 |
| | 384 | 382 | 63 | 1 | 10 | 840 |

IQAC CO-ORDINATOR

AUXILIUM COLLEGE (Autonomous) Gandhi Nagar, Vellore - 632 006.

PRINCIPAL

Sc-oyen South 2

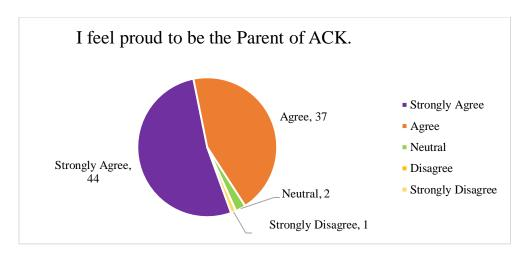


AUXILIUM COLLEGE (AUTONOMOUS), GANDHI NAGAR, VELLORE - 6 REPORT OF PARENTS – OVERALL FEEDBACK 2021-2022

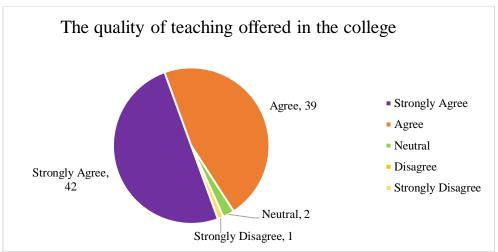
The IQAC of Auxilium College focus on the excellence of the college and it constantly strives to uphold quality in the academic and administrative services. Feedback is collected from parents during parents' teachers meeting and also through link provided in the website on important aspects like usefulness of the courses in terms of employability, updating of syllabus and relevance of course contents.

Total No. of Responses: 84

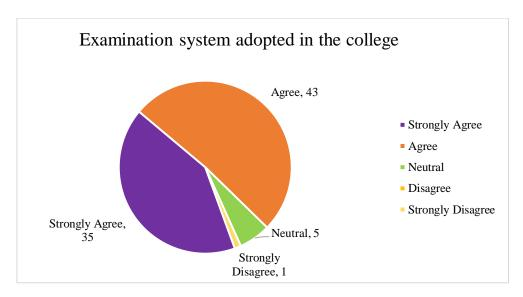
| Table 1: I feel proud to be the Parent of ACK. | | | | | | | |
|---|-------|-------|------|------|------|-----|--|
| OPTIONS Strongly Agree Agree Neutral Disagree Strongly Disagree Total | | | | | | | |
| RESPONSES | 44 | 37 | 2 | 0 | 1 | 84 | |
| PERCENTAGE (%) | 52.38 | 44.05 | 2.38 | 0.00 | 1.19 | 100 | |



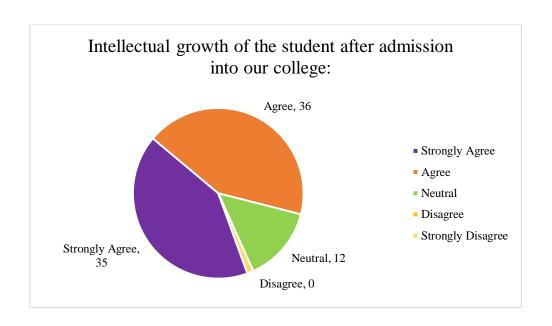
| Table 2. The quality of teaching offered in the college | | | | | | | |
|---|-------------------|-------|---------|----------|----------------------|-------|--|
| OPTIONS | Strongly Agree | Agree | Neutral | Disagree | Strongly Disagree | Total | |
| RESPONSES | 42 | 39 | 2 | 0 | 1 | 84 | |
| PERCENTAGE (%) | 50.00 | 46.43 | 2.38 | 0.00 | 1.19 | 100 | |



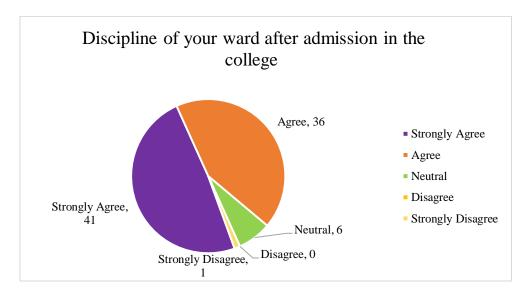
| Table 3. Examination system adopted in the college | | | | | | | | |
|--|-------------------|-------|---------|----------|----------------------|-------|--|--|
| OPTIONS | Strongly Agree | Agree | Neutral | Disagree | Strongly Disagree | Total | | |
| RESPONSES | 35 | 43 | 5 | 0 | 1 | 84 | | |
| PERCENTAGE (%) | 41.67 | 51.19 | 5.95 | 0.00 | 1.19 | 100 | | |



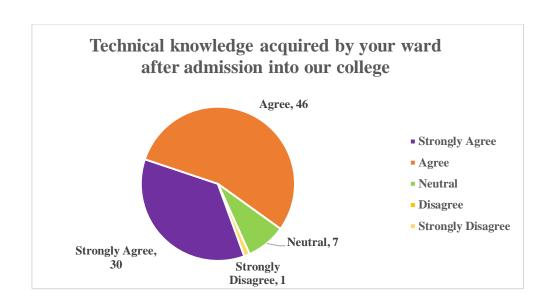
| Table 4. Intellectual growth of the student after admission into our college: | | | | | | | | |
|---|-------------------|-------|---------|----------|----------------------|-------|--|--|
| OPTIONS | Strongly Agree | Agree | Neutral | Disagree | Strongly Disagree | Total | | |
| RESPONSES | 35 | 36 | 12 | 0 | 1 | 84 | | |
| PERCENTAGE (%) | 41.67 | 42.86 | 14.29 | 0.00 | 1.19 | 100 | | |



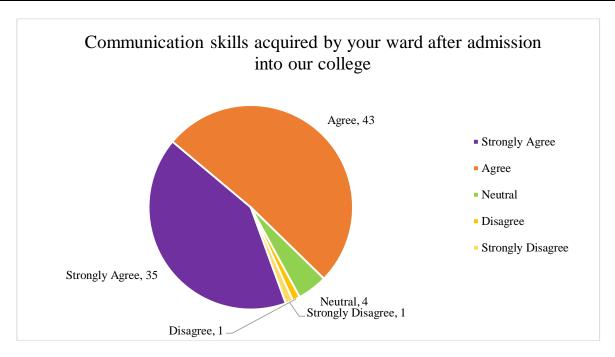
| Table 5. Discipline of your ward after admission in the college | | | | | | | |
|---|-------------------|-------|---------|----------|----------------------|-------|--|
| OPTIONS | Strongly Agree | Agree | Neutral | Disagree | Strongly Disagree | Total | |
| RESPONSES | 41 | 36 | 6 | 0 | 1 | 84 | |
| PERCENTAGE (%) | 48.81 | 42.86 | 7.14 | 0.00 | 1.19 | 100 | |



| Table 6. Technical knowledge acquired by your ward after admission into our college | | | | | | | | |
|---|-------------------|-------|---------|----------|----------------------|-------|--|--|
| OPTIONS | Strongly Agree | Agree | Neutral | Disagree | Strongly Disagree | Total | | |
| RESPONSES | 30 | 46 | 7 | 0 | 1 | 84 | | |
| PERCENTAGE (%) | 35.71 | 54.76 | 8.33 | 0.00 | 1.19 | 100 | | |

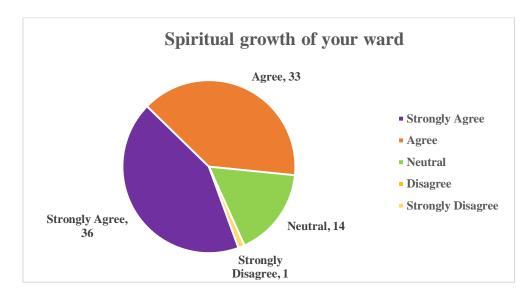


| Table 7. Communication skills acquired by your ward after admission into our college | | | | | | | | |
|--|-------------------|-------|---------|----------|----------------------|-------|--|--|
| OPTIONS | Strongly Agree | Agree | Neutral | Disagree | Strongly Disagree | Total | | |
| RESPONSES | 35 | 43 | 4 | 1 | 1 | 84 | | |
| PERCENTAGE | | | | | | | | |
| (%) | 41.67 | 51.19 | 4.76 | 1.19 | 1.19 | 100 | | |

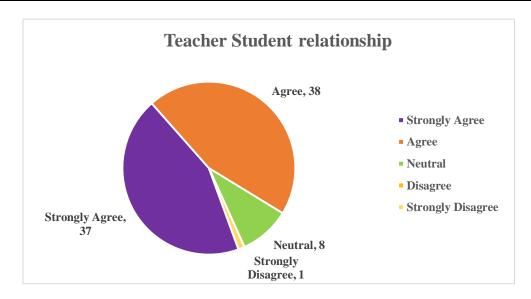


| Table 8. Spiritual growth of your ward | | | | | | | |
|---|-------|-------|-------|------|------|-----|--|
| Strongly Agree Neutral Disagree Strongly Disagree Total | | | | | | | |
| RESPONSES | 36 | 33 | 14 | 0 | 1 | 84 | |
| PERCENTAGE | 42.86 | 39.29 | 16.67 | 0.00 | 1.19 | 100 | |

| (%) | | | |
|-----|--|--|--|

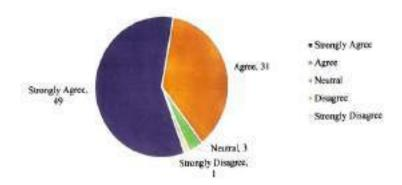


| Table 9. Teacher Student relationship | | | | | | | | |
|---|-------|-------|------|---|------|-----|--|--|
| Strongly Agree Neutral Disagree Strongly Disagree Total | | | | | | | | |
| RESPONSES | 37 | 38 | 8 | 0 | 1 | 84 | | |
| PERCENTAGE (%) | 44.05 | 45.24 | 9.52 | 0 | 1.19 | 100 | | |



| Table 10. Relationship among the Students | | | | | | | | |
|---|-------------------|-------|---------|----------|----------------------|-------|--|--|
| | Strongly Agree | Agree | Neutral | Disagree | Strongly Disagree | Total | | |
| RESPONSES | 49 | 31 | 3 | 0 | 1 | 84 | | |
| PERCENTAGE (%) | 58.33 | 36.90 | 3.57 | 0 | 1.19 | 100 | | |

Relationship among the Students



IQAC CO-ORDINATOR

ALIXILIUM COLLEGE (Autonomous) Gandhi Nagar, Vellore - 632 (06. St. Type Sach-e



Auxilium College (Autonomous) Gandhi Nagar, Vellore-632006 Employer Overall Feedback 2021-2022

| Statement | Strongly agree | Agree | Neutral | Disagree | Strongly Disagree | Total |
|---|-------------------|-------|---------|----------|----------------------|-------|
| The key concepts addressed in the course are to the standards of the industry. | 14 | 4 | 4 | 3 | 0 | 25 |
| Students acquire the necessary skill set, on the completion of their course. | 9 | 11 | 3 | 1 | 1 | 25 |
| Curriculum revision is done based on the industrial development. | 11 | 9 | 3 | 2 | 0 | 25 |
| 4. Students who join as employees have unique skill set like communication, Team spirit, Creativity, Responsibility etc. | 12 | 9 | 2 | 2 | 0 | 25 |
| Students are able to apply the knowledge gained, in our organizations. | 8 | 14 | 2 | 1 | 0 | 25 |
| Guest lectures from the industrial experts give good industry – academia knowledge to the students. | 12 | 9 | 2 | 1 | 1 | 25 |
| Industrial visits enable students understand the practicality of the course. | 10 | 9 | 2 | 2 | 2 | 25 |
| Industrial expert for curriculum development enhances the quality of the institution. | 13 | 9 | 1 | 1 | 1 | 25 |
| Skill based paper help students on bringing out their capabilities | 14 | 10 | 1 | 0 | 0 | 25 |
| 10. I am happy and satisfied with the students who join our organization | 12 | 9 | 2 | 1 | 1 | 25 |
| | 115 | 93 | 22 | 14 | 6 | 250 |

IQAC CO-ORDINATOR

AUXILIUM COLLEGE (Autonomous) Gandhi Nagar, Vellore - 632 006. St- Jyu Supp-a

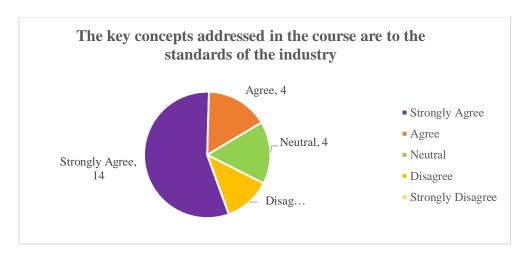


AUXILIUM COLLEGE (AUTONOMOUS), GANDHI NAGAR, VELLORE - 6 REPORT OF EMPLOYER OVERALL FEEDBACK 2021-2022

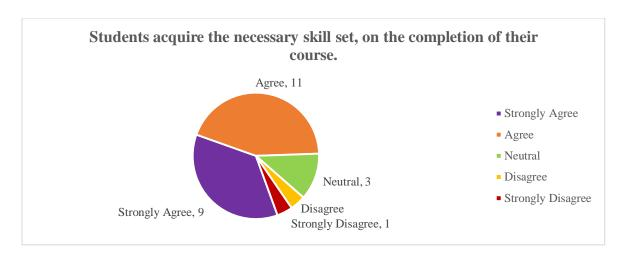
The IQAC of Auxilium College focus on the excellence of the college and it constantly strives to uphold quality in the academic and administrative services. The Employers share their feedback with the management and IQAC, through link provided in the website on important aspects like usefulness of the courses in terms of employability, updating of syllabus and relevance of course contents.

Total No. of Responses: 25.

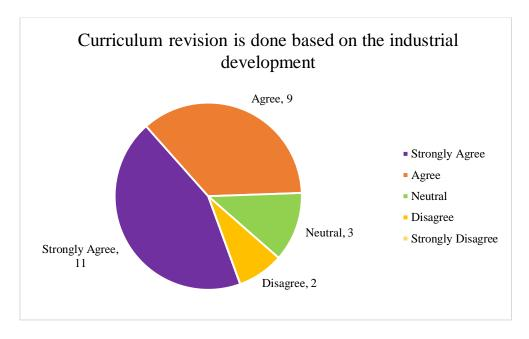
| Table 1: The key concepts addressed in the course are to the standards of the industry | | | | | | | |
|--|-------------------|-------|---------|----------|----------------------|-------|--|
| OPTIONS | Strongly Agree | Agree | Neutral | Disagree | Strongly Disagree | Total | |
| RESPONSES | 14 | 4 | 4 | 3 | 0 | 25 | |
| PERCENTAGE (%) | 56.00 | 16.00 | 16.00 | 12.00 | 0 | 100 | |



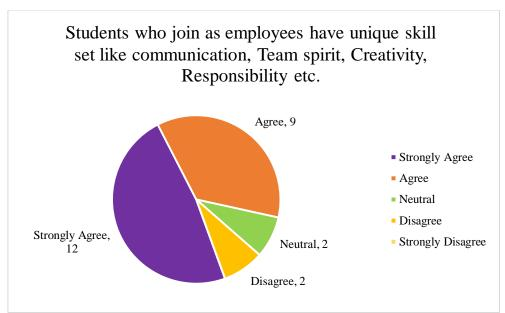
| Table 2. Students acquire the necessary skill set, on the completion of their course. | | | | | | | |
|---|-------------------|-------|---------|----------|----------------------|-------|--|
| OPTIONS | Strongly Agree | Agree | Neutral | Disagree | Strongly Disagree | Total | |
| RESPONSES | 9 | 11 | 3 | 1 | 1 | 25 | |
| PERCENTAGE (%) | 36.00 | 44.00 | 12.00 | 4.00 | 4.00 | 100 | |



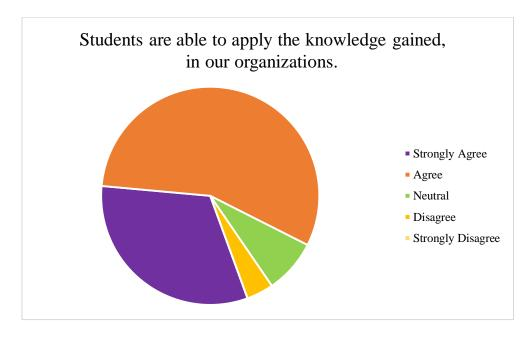
| Table 3. Curriculum revision is done based on the industrial development. | | | | | | | |
|---|-------------------|-------|---------|----------|----------------------|-------|--|
| OPTIONS | Strongly Agree | Agree | Neutral | Disagree | Strongly Disagree | Total | |
| RESPONSES | 11 | 9 | 3 | 2 | 0 | 25 | |
| PERCENTAGE (%) | 44.00 | 36 | 12.00 | 8.00 | 0 | 100 | |



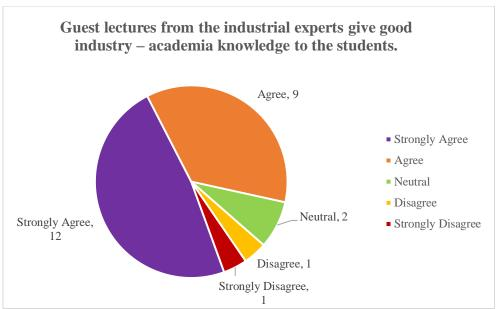
| Table 4. Students who join as employees have unique skill set like communication, Team spirit, Creativity, Responsibility etc. | | | | | | | | |
|--|-------|-------|------|------|------|-----|--|--|
| OPTIONS Strongly Agree Agree Neutral Disagree Strongly Disagree Total | | | | | | | | |
| RESPONSES | 12 | 9 | 2 | 2 | 0 | 25 | | |
| PERCENTAGE (%) | 48.00 | 36.00 | 8.00 | 8.00 | 0.00 | 100 | | |



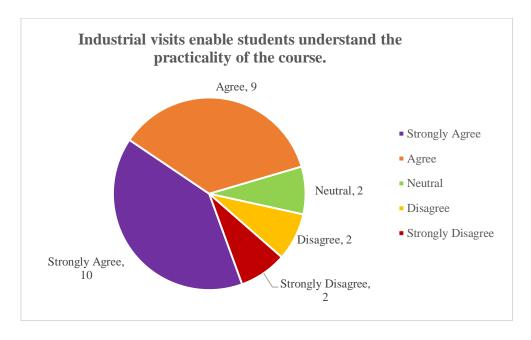
| Table 5. Students are able to apply the knowledge gained, in our organizations. | | | | | | | |
|---|-------------------|-------|---------|----------|----------------------|-------|--|
| OPTIONS | Strongly Agree | Agree | Neutral | Disagree | Strongly Disagree | Total | |
| RESPONSES | 8 | 14 | 2 | 1 | 0 | 25 | |
| PERCENTAGE (%) | 32.00 | 56.00 | 8.00 | 4.00 | 0 | 100 | |



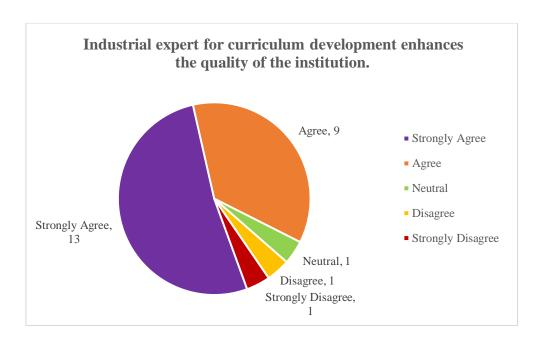
| Table 6. Guest lectures from the industrial experts give good industry – academia knowledge to the students. | | | | | | | | |
|--|-------|-------|------|------|------|-----|--|--|
| OPTIONS Strongly Agree Agree Neutral Disagree Strongly Disagree Total | | | | | | | | |
| RESPONSES | 12 | 9 | 2 | 1 | 1 | 25 | | |
| PERCENTAGE (%) | 48.00 | 36.00 | 8.00 | 4.00 | 4.00 | 100 | | |



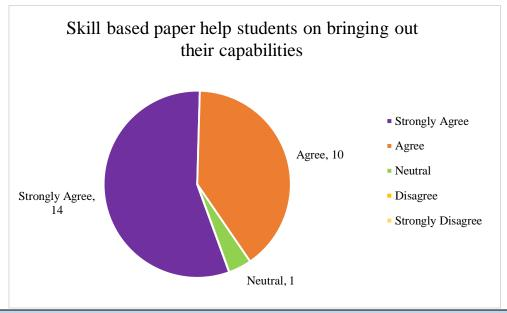
| Table 7. Industrial visits enable students understand the practicality of the course. | | | | | | | |
|---|-------------------|-------|---------|----------|----------------------|-------|--|
| OPTIONS | Strongly Agree | Agree | Neutral | Disagree | Strongly Disagree | Total | |
| RESPONSES | 10 | 9 | 2 | 2 | 2 | 25 | |
| PERCENTAGE (%) | 40.00 | 36.00 | 8.00 | 8.00 | 8.00 | 100 | |



| Table 8. Industrial expert for curriculum development enhances the quality of the | | | | | | | | |
|---|-------|-------|-----------|------|------|-----|--|--|
| | | inst | titution. | | | | | |
| OPTIONS Strongly Agree Agree Neutral Disagree Strongly Disagree Total | | | | | | | | |
| RESPONSES | 13 | 9 | 1 | 1 | 1 | 25 | | |
| PERCENTAGE (%) | 52.00 | 36.00 | 4.00 | 4.00 | 4.00 | 100 | | |

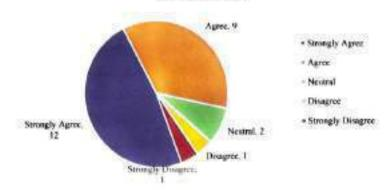


| Table 9. Skill based paper help students on bringing out their capabilities | | | | | | | | |
|---|-------|-------|------|---|---|-----|--|--|
| OPTIONSStrongly AgreeAgreeNeutralDisagreeStrongly DisagreeTotal | | | | | | | | |
| RESPONSES | 14 | 10 | 1 | 0 | 0 | 25 | | |
| PERCENTAGE (%) | 56.00 | 40.00 | 4.00 | 0 | 0 | 100 | | |



| Table 10. I am happy and satisfied with the students who join our organization | | | | | | | | |
|--|-------------------|-------|---------|----------|----------------------|-------|--|--|
| OPTIONS | Strongly Agree | Agree | Neutral | Disagree | Strongly Disagree | Total | | |
| RESPONSES | 12 | 9 | 2 | 1 | 1 | 25 | | |
| PERCENTAGE (%) | 48.00 | 36.00 | 8.00 | 4.00 | 4.00 | 100 | | |

I am happy and satisfied with the students who join our organization



IQAC CO-ORDINATOR ALIXILILIM COLLEGE (Autonomous) Gandhi Nagar, Vellore - 632 006